#### Moderated by Joan Brander

joan@babasbeeswax.com



#### Let's Chat About Pysanky



Baba's Beeswax began its **Discover the Magic of** Pysanky ZOOM videoconferences in early 2020 to combat the challenges caused by the COVID-19 pandemic. In January 2021 these morphed into **Let's Chat About Pysanky** 

sessions on ZOOM. Interaction is informal in nature and educational in tone. We chat about pysanky, share eggs-periences, and network with others as we eggs-plore the magic of Ukrainian decorated eggs. Our chats reflect on the past, embrace the present, and look forward to the future. What do you want to discuss?

#### Baba's Beeswax





BabasBeeswax.com is an E-commerce website for everything you need to make beautiful pysanky the traditional way • supplies • kits • books • teaching aids

#### When to Apply Varnish

#### Using full eggs?

- after last dye
- before emptying / blowing eggs

#### Using empty eggshells?

after last dye

# Using Varnish

- requires hand cleaner
- use disposable gloves
- use plastic bag



Brand Name: Cabot

Product Name: Gloss polyurethane

Description: oil based

hard and durable finish



Brand Name: Delta Ceramics

Product Name: Gloss varnish

Description: durable, mo

durable, moisture-resistant; will not leave brush marks, dries in minutes and guards against scratches



Brand Name: EnviroTex

Product Name: Epoxy pour-on

Description: thick, high gloss finish



Brand Name: Golden

Product Name: Hard MSA topcoat

Description: formerly Hard MSA varnish non-removable, resistance to ultraviolet radiation; can be used over acrylic, oil, and alkyd



Brand Name: KBS Coatings

Product Name: Clear coat Diamond

Description: No yellowing, cracking or peeling



Brand Name: Liquitex

Product Name: High gloss varnish

Description: gloss acrylic, permanent, protects against UV damage; dries clear; use on all acrylic surfaces; non-yellowing, water-resistant when dry



Brand Name: Minwax

Product Name: Clear polyurethane

Description: fast drying, durable, clear finish



Brand Name: Sign Painters

Product Name: 1-Shot

Description: fast drying UV resistant

clear topcoat; prevents

colors from fading and

provides mild abrasion

resistance



Brand Name: Stevenson

Product Name: Satin Varnish / Medium

Description: solvent- based; hard and durable finish




#### Protect the Environment




- use animal fat
- use vegetable oil

#### Is it Easter yet?

Featured Design from Baba's Pysanky Boutique



#### Evaluation





# Follow Panya Pysanka

#### Follow us here

- Tuesday Tips
- Ask me anything about pysanky
- Take a Look. Read a Book!
- Friday Funnies
- A pysanka poem worth sharing























### Discover the Magic of Pysanky

#### BabasBeeswax.com



Everything you need to make beautiful Pysanky the traditional way!


#### FREE Online Tutorial

#### How-to Video on YouTube

Visit our YouTube Channel: iluvpysanky

Our Playlist: Pysanky How To's and DIY

Our Video: Learn to Write Pysanky for Teachers and Students



#### What you will accomplish

Watch a how-to video from Baba's Beeswax (babasbeeswax.com) created by pysanky expert Joan Brander. You will learn how to make pysanky Ukrainian Easter Eggs using the traditional wax resist technique.

You will also be able to:

- •describe what pysanky are
- •identify the origin of pysanky
- •identify specialty tools used for pysanky
- •identify and pronounce Ukrainian words associated with pysanky
- •use specialty tools
- •use candles and melted beeswax safely
- •identify common materials used for pysanky
- •describe and demonstrate the wax-resist technique

See the Course Outline, Lesson Plan, Reading / Handouts, Free Activities and Printables for Kids, Access to Resources for Teachers, Students, and Parents, and Peer Review here

https://www.babasbeeswax.com/TeacherGuide.htm

Share this video and leave your comments on YouTube <a href="https://youtu.be/63Pd1-nPMug">https://youtu.be/63Pd1-nPMug</a>



#### Thanks for attending. See you next time!

